Agency Web Traffic: Engagement Report

Engaged Segments

| Return Visits | January 2014 | change from prior month | | |
|---------------------------------------|-------------------|-------------------------|----------|----------------|
| Return Visits Pages per Visit | 2,592,377 3.60 | 391,830 0.44 | A | 17.8% 14.1% |
| compare to All Visits Pages per Visit | 7,381,057 2.88 | 539,021 0.32 | A | 7.9% 12.5% |

Visitor Actions on EPA site

| Contact | January 2014 | change from prior month |
|-------------------------------|--------------|-------------------------|
| Clicked to Email EPA | 10,701 | 4,563 🔺 74.3% |
| Viewed Contact Us Page | 142,331 | 48,023 △ 50.9% |
| Social Media | January 2014 | change from prior month |
| Shared EPA content | 1,349 | 314 🔺 30.3% |
| Total links shared | 859 | 156 🔺 22.2% |
| Exited to EPA social site | 6,471 | 1,641 🔺 34.0% |
| Other Actions | January 2014 | change from prior month |
| Accessed External Link | 288,897 | 87,503 🔺 43.4% |
| Shares by Social Network | January 2014 | change from prior month |
| Facebook | 911 | 228 🔺 33.4% |
| Twitter | 335 | 82 🛕 32.4% |
| Reddit | 101 | 3 🛕 3.1% |

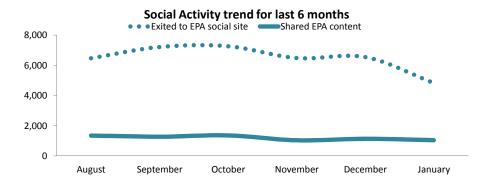
Facebook

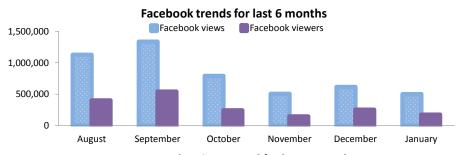
| EPA page on Facebook | January 2014 | change fro | om pri | or month |
|----------------------------------|--------------|------------|----------------|----------|
| Monthly Views | 500,282 | -113,575 | \blacksquare | -18.5% |
| Monthly Viewers | 171,510 | -79,971 | \blacksquare | -31.8% |
| Monthly News Feed Stories | 6,757 | 1,540 | | 29.5% |
| Total Lifetime Likes | 91,090 | 3,417 | | 3.9% |

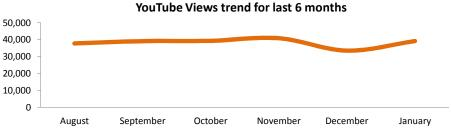
YouTube Channel

| Video Views | January 2014 | change fron | change from prior month | | |
|-------------------------|--------------|-------------|-------------------------|---------|--|
| Monthly Views | 39,171 | 5,673 | | 16.9% | |
| Monthly Shares | 84 | 16 | | 23.5% | |
| Monthly Comments | 50 | -1 | ▼ | -2.0% | |
| Net Subscribers Gained | 125 | 5,304 | ▼ | -102.4% | |











Agency Web Traffic: Engagement Report

| | y pageviews | January 2014 | Top 10 Pages for Email Contact | by email clicks | January 2014 |
|--|--------------|--------------|--|----------------------------|--------------|
| Contact EPA EPA Home US EPA | | 17,141 | State Tier II Reporting Requirements and Procedures EPCRA Ti | | 752 |
| State Radon Contacts: Virginia Radon U | | 5,204 | State Asbestos Contacts Asbestos US | EPA | 266 |
| Contact Us about EPA's Organization and | History Ab | 4,144 | Server Error US EPA | | 204 |
| ENERGY STAR Contact Us: ENERGY STAR | | 3,218 | EPA - NPDES Contacts | | 188 |
| State Radon Contacts: Washington Rado | | 3,115 | Environmental Careers Program (ECP) | | 172 |
| State Radon Contacts: California Radon | US Environ | 3,039 | Tier2 Submit Software EPCRA Tier I and | d Tier II Reporting US I | 172 |
| State Radon Contacts: Pennsylvania Rad | | 2,785 | Current Job Openings Careers US EPA | A | 157 |
| State Radon Contacts: Michigan Radon | US Environ | 2,421 | Ordering NSCEP US EPA | | 157 |
| EPA - NPDES Contacts | | 2,367 | Hazardous Waste Electronic Manifest Sy | stem Wastes US EP# | 125 |
| State Asbestos Contacts Asbestos US E | PA | 2,356 | Student Internships Careers US EPA | | 125 |
| | | | | | |
| Top 20 Shared URLs | | | | by number of shares | January 2014 |
| www.epa.gov/radon/pubs/citguide.html# | | | | | 29 |
| www.epa.gov/epawaste/hazard/index.ht | | | | | 14 |
| www.epa.gov/waste/hazard/transportati | | -man.htm | | | 14 |
| www.epa.gov/radon/pubs/citguide.html | | | | | 13 |
| www.epa.gov/air/toxicair/newtoxics.htm | nl | | | | 12 |
| www.epa.gov/radon/#area | | | | | 11 |
| www.epa.gov/radon/glossary.html#area | | | | | 10 |
| www.epa.gov/radon/nram/ | | | | | 10 |
| www.epa.gov/iaq/pubs/ozonegen.html | | | | | 9 |
| www.epa.gov/smokefree/healtheffects.h | | | | | 9 |
| yosemite.epa.gov/opa/admpress.nsf/names/r10_2014-1-15_final_bristol_bay_assessment | | | | | |
| nlquery.epa.gov/epasearch/epasearch?querytext=&fld=&areaname=&areacontacts=&areasearchurl=&typeofsearch=epa&result_template=epafiles | | | | | |
| www.epa.gov/epahome/bookmarks.html | | | | | |
| yosemite.epa.gov/opa/admpress.nsf/names/r10_2014-1-15_final_bristol_bay_assessment#area | | | | | |
| www.epa.gov/oust/index.htm | | | | | |
| www.epa.gov/pestwise/grants/regionalaggrants.html#area | | | | | |
| www.epa.gov/radon/nram/#area | | | | | 7 |
| epa.gov/otaq/ports/#area | | | | | 6 |
| www.epa.gov/nrmrl/wswrd/wq/models/ | 'swc/ | | | | 6 |
| www.epa.gov/radon/ | | | | | 6 |
| | | | | | |
| Top 10 External Links | | | | by link clicks | January 2014 |
| http://search.earth911.com/ | | | | | 6,476 |
| https://my.usajobs.gov/studentjobs | | | | | 3,701 |
| http://sosradon.org/test-kits | | | | | 3,544 |
| https://www.usajobs.gov/jobsearch/search/getresults?internship=yes | | | | | 2,885 |
| http://www.bestbuy.com/site/null/recycling-electronics/pcmcat149900050025.c?id=pcmcat149900050025&dcmp=rdr0001422 | | | | | 2,447 |
| https://www.sam.gov/portal/public/sam/ | | | | | 2,278 |
| http://www3.aqmd.gov/webappl/gisaqi2/vemap3d.aspx?query=forecast_no_burn_daily_prod | | | | 2,027 | |
| http://www.usajobs.com/ | | | | | 2,001 |
| http://www.irs.gov/ | | | | | 1,854 |
| http://www.ecfr.gov/ | | | | | 1,846 |
| | | | | | |