# **Agency Web Traffic: Content Discovery Report**

### **Referral Channel Metrics**

Sessions by Channel	% of all Sessions	September 2014	change fr	om pri	or month
Direct Sessions	18%	1,382,288	298,717		27.6%
Branded Search	2%	117,793	31,274		36.1%
Non-Branded Search	12%	929,120	237,673		34.4%
Search Term Not Provided	55%	4,260,397	974,753		29.7%
Social Media Referrals	1%	72,515	17,018		30.7%
Other Referrals	12%	965,157	140,643		17.1%
% New Sessions this month	% of all new Sessions	September 2014	change fr	om pri	or month
% New Sessions this month Direct Sessions	% of all new Sessions 19%	September 2014 68.4%	change fr 0.5%	om pri	or month 0.7%
Direct Sessions	19%	68.4%	0.5%	om pri	0.7%
Direct Sessions Branded Search	19% 1%	68.4% 35.8%	0.5% 2.8%	rom pri	0.7% 8.6%
Direct Sessions Branded Search Non-Branded Search	19% 1% 12%	68.4% 35.8% 62.7%	0.5% 2.8% 0.2%	rom pri	0.7% 8.6% 0.2%
Direct Sessions Branded Search	19% 1%	68.4% 35.8%	0.5% 2.8%	rom pri	0.7% 8.6%
Direct Sessions Branded Search Non-Branded Search Search Term Not Provided	19% 1% 12% 54%	68.4% 35.8% 62.7% 61.7%	0.5% 2.8% 0.2% 0.6%	rom pri	0.7% 8.6% 0.2% 1.0%
Direct Sessions Branded Search Non-Branded Search	19% 1% 12%	68.4% 35.8% 62.7%	0.5% 2.8% 0.2%	rom pri	0.7% 8.6% 0.2%

## **Navigation**

Mavigation				
Microsites (OneEPA Web)	September 2014	change from prior month		
Bounce Rate: all Microsites	31.7%	0.7%	2.2%	
<b>3 highest Bounce Rates for MS homepages</b> for microsites with at least 1,000 entrances				
/p2week	54.4%	54.4%	0.0%	
/border2020	51.1%	51.1%	0.0%	
/beaches	43.8%	1.3%	3.0%	
Resource Directories (OneEPA Web)	September 2014	change from	prior month	
Resource Directories (OneEPA Web) Bounce Rate: all Resource Directories	September 2014 32.5%	change from   2.0%	orior month 6.4%	
•		١,		
Bounce Rate: all Resource Directories  3 highest Bounce Rates for RD homepages		١,		
Bounce Rate: all Resource Directories  3 highest Bounce Rates for RD homepages for directories with at least 1,000 entrances	32.5%	2.0%	6.4%	
Bounce Rate: all Resource Directories  3 highest Bounce Rates for RD homepages for directories with at least 1,000 entrances /hydraulicfracturing	32.5% 63.8%	2.0% <b>-</b> 0.6%	-0.9%	
Bounce Rate: all Resource Directories  3 highest Bounce Rates for RD homepages for directories with at least 1,000 entrances /hydraulicfracturing /learn-issues	63.8% 62.9%	-0.6% V	-0.9% 29.0%	
Bounce Rate: all Resource Directories  3 highest Bounce Rates for RD homepages for directories with at least 1,000 entrances /hydraulicfracturing /learn-issues	63.8% 62.9%	-0.6% V	-0.9% 29.0%	

**Number of Exits** 

Exit Rate = Exits / Views of Search Results

54,583

10.5%

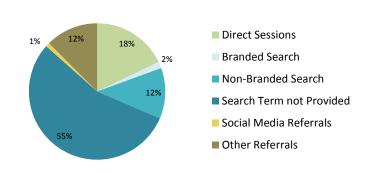
10,624

-0.3%

24.2%

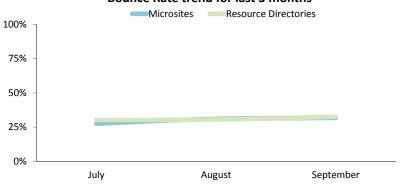
-3.2%



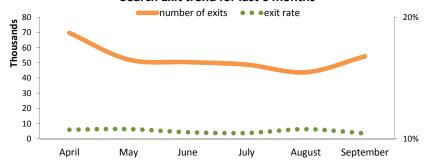


Branded Search covers Sessions from Users who arrived at an EPA site after searching for EPA or Environmental Protection Agency, or a phrase that included those terms.

#### **Bounce Rate trend for last 3 months**



### Search Exit trend for last 6 months





Top 20 Non-Branded Keywords	by Sessions	September 2014
air quality index		5,227
acid rain		5,135
energy star		3,526
airnow		3,237
climate change		2,555
reno air quality		2,386
clean air act		2,228
air quality		2,173
greenhouse effect		2,055
airnow.gov		1,889
uv index		1,888
clean water act		1,878
chinches		1,747
air quality reno		1,712
watershed		1,702
what is acid rain		1,692
ph		1,616
air now		1,368
sustainability		1,219
radon testing		1,207

Branded Search covers Sessions from Users who arrived at an EPA site after searching for EPA or Environmental Protection Agency, or a phrase that included those terms.

Top 20 Branded Keywords	by Sessions	September 2014	Top 20 Internal Search Terms	by Searches	September 2014
ера		14,212	asbestos		662
environmental protection agency		2,363	lead		648
epa.gov		1,892	radon		604
usepa		889	mold		543
www.epa.gov		831	clean water act		493
us epa		710	climate change		466
epa echo		515	fracking		389
http://www.epa.gov/		488	acid rain		372
http://www.epa.gov/safewater/kids	/flash/flash	444	clean air act		367
http://www.epa.gov/climatechange/	/kids/	422	water		353
http://www.epa.gov/watersense/ou	r_water/wa	386	mercury		343
epa jobs		362	ozone		343
epanet		329	superfund		326
http://www.epa.gov/climatestudent	s/basics/to	317	save our species		323
http://www.epa.gov		301	global warming		318
epa locator		254	air pollution		304
http://www.epa.gov/climatechange/	basics/	245	drinking water		292
epa region 6		241	arsenic		281
united states environmental protection	on agency	238	recycling		272
http://www.epa.gov/recyclecity/		219	pesticides		269

Top 20 Non-EPA Referral Pages		by Sessions	September 2014
links.govdelivery.com	/track		22,334
kfvs12.com	/weather		21,180
washoecounty.us	/health/aqm/home.html		16,701
forsythco.com	1		13,227
energystar.gov	/index.cfm		10,887
concienciaradio.com	1		9,881
facebook.com	1		8,530
search.tb.ask.com	/search/GGmain.jhtml		8,391
m.facebook.com	1		7,602
I.facebook.com	/l.php		5,851
mcws.org	/home		5,040
thecraftsmanblog.com	/the-7-best-products-to-patch-wood/		4,967
heatmor.com	1		4,736
echemportal.org	/echemportal/substancesearch/substancesearchresult.action		4,532
us.wow.com	/search		4,255
placer.ca.gov	/departments/air/currentairquality		4,107
I.facebook.com	/lsr.php		3,725
fkaa.com	1		3,435
thecraftsmanblog.com	/5-worst-mistakes-of-historic-homeowners-part-4-plaster/		3,003
cityofmadison.com	/water/		2,840