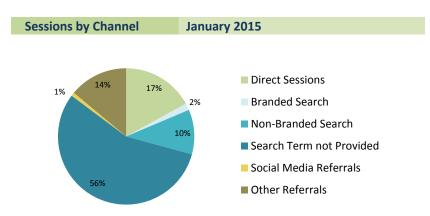
Referral Channel Metrics

Aaencv

| Sessions by Channel | % of all sessions | January 2015 | change fr | om pri | or month |
|---------------------------|-----------------------|--------------|-----------|--------|----------|
| Direct Sessions | 17% | 1,279,676 | 205,219 | | 19.1% |
| | | | | | |
| Branded Search | 2% | 122,752 | 10,905 | | 9.7% |
| Non-Branded Search | 11% | 797,639 | 96,671 | | 13.8% |
| Search Term Not Provided | 56% | 4,214,280 | 466,506 | | 12.4% |
| Social Media Referrals | 1% | 62.924 | 10 224 | | 19.3% |
| | _,. | 63,824 | 10,334 | - | |
| Other Referrals | 14% | 1,047,307 | 191,522 | | 22.4% |
| % New Sessions this month | % of all new sessions | January 2015 | change fr | om pri | or month |
| Direct Sessions | 19% | 69.2% | 0.8% | | 1.1% |
| Branded Search | 1% | 35.5% | 0.5% | | 1.3% |
| Non-Branded Search | 11% | 63.0% | 1.2% | | 1.9% |
| Search Term Not Provided | 56% | 62.7% | 2.8% | | 4.7% |
| Social Media Referrals | 1% | 64.9% | 2.5% | | 4.1% |
| | _/- | | | | |
| Other Referrals | 13% | 56.6% | 1.3% | | 2.4% |

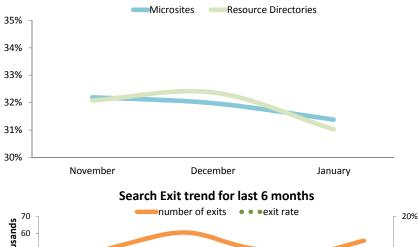
Navigation

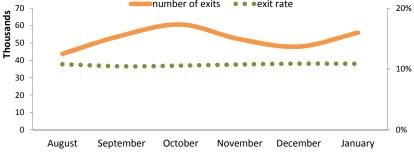
| Microsites (OneEPA Web) | January 2015 | 5 change from prior mo | |
|---|--------------|-------------------------|----------------|
| Bounce Rate: all Microsites | 31.4% | -0.6% | -1.9% |
| 3 highest Bounce Rates for MS homepages for microsites with at least 1,000 entrances | | | |
| /earthday | 62.5% | 18.8% | 42.9% |
| /uswaters | 47.1% | 8.6% | A 22.4% |
| /aboutepa | 38.4% | 0.6% | ▲ 1.5% |
| | | | |
| Resource Directories (OneEPA Web) | January 2015 | change fr | om prior month |
| Bounce Rate: all Resource Directories | 31.0% | -1.3% | -4.2% |
| 3 highest Bounce Rates for RD homepages for directories with at least 1,000 entrances | | | |
| /hydraulicfracturing | 68.2% | 2.9% | 4 .5% |
| /green-chemistry | 51.0% | 1.0% | A 2.0% |
| /hfstudy | 46.1% | 5.8% | 1 4.3% |
| | | | |
| Exits from Search Results | January 2015 | | |
| | January 2015 | change from prior month | |
| Number of Exits | 56,070 | 7,819 | ▲ 16.2% |
| Exit Rate = Exits / Views of Search Results | 10.9% | 0.0% | -0.3% |



Branded Search covers Sessions from Users who arrived at an EPA site after searching for EPA or Environmental Protection Agency, or a phrase that included those terms.

Bounce Rate trend for last 3 months





SEPA United States Environmental Protection Agency

Agency Web Traffic: Content Discovery Report

| Top 20 Non-Branded Keywords | by Sessions | January 2015 |
|-----------------------------|-------------|--------------|
| acid rain | | 3,922 |
| energy star | | 2,967 |
| climate change | | 2,308 |
| greenhouse effect | | 1,810 |
| watershed | | 1,662 |
| what is acid rain | | 1,373 |
| air quality | | 1,356 |
| airnow | | 1,340 |
| greenhouse gases | | 1,298 |
| air quality index | | 1,282 |
| radon testing | | 1,270 |
| clean air act | | 1,237 |
| ph | | 1,174 |
| recycle city | | 1,138 |
| clean water act | | 1,117 |
| radon | | 1,105 |
| sustainability | | 1,021 |
| airnow.gov | | 1,011 |
| biomass energy | | 995 |
| bed bugs | | 953 |
| | | |

Branded Search covers Sessions from Users who arrived at an EPA site after searching for EPA or Environmental Protection Agency, or a phrase that included those terms.

| Top 20 Branded Keywords | by Sessions | January 2015 |
|--------------------------------|-------------------|--------------|
| epa | | 12,028 |
| environmental protection agenc | У | 1,774 |
| epa.gov | | 1,555 |
| http://www.epa.gov/climatecha | ange/kids/index.l | 1,001 |
| http://www.epa.gov/climatecha | ange/kids/basics/ | 840 |
| usepa | | 795 |
| www.epa.gov | | 706 |
| us epa | | 676 |
| http://www.epa.gov/climatecha | ange/science/cau | 624 |
| http://www.epa.gov/ogwdw/ki | ds/flash/flash_w | 556 |
| nttp://www.epa.gov/ | | 517 |
| http://www.epa.gov/climatestu | dents/index.htm | 443 |
| epa echo | | 407 |
| http://www.epa.gov | | 374 |
| http://www.epa.gov/climatecha | ange/science/futi | 351 |
| epa jobs | | 334 |
| http://www.epa.gov/acidrain/ir | ndex.html | 300 |
| http://www.epa.gov/climatecha | ange/kids/basics/ | 297 |
| http://www.epa.gov/climatestu | dents/basics/tod | 288 |
| epanet | | 282 |

| adon | |
|---------------|-----|
| | 673 |
| ad | 625 |
| sbestos | 585 |
| imate change | 465 |
| cid rain | 439 |
| nold | 437 |
| lobal warming | 375 |
| vater | 370 |
| ir pollution | 367 |
| zone | 361 |
| acking | 331 |
| ean water act | 301 |
| nercury | 291 |
| uperfund | 288 |
| esticides | 265 |
| rsenic | 251 |
| rants | 246 |
| ormaldehyde | 245 |
| rinking water | 242 |
| nethane | 240 |

| Top 20 Non-EPA Referral Pages | | by Sessions | January 2015 |
|-------------------------------|---|-------------|--------------|
| | | by Sessions | |
| links.govdelivery.com | /track | | 30,877 |
| forsythco.com | / | | 14,102 |
| m.facebook.com | / | | 11,861 |
| search.tb.ask.com | /search/GGmain.jhtml | | 9,931 |
| facebook.com | / | | 7,065 |
| bing.com | /cr | | 6,788 |
| concienciaradio.com | / | | 6,662 |
| thecraftsmanblog.com | /the-7-best-products-to-patch-wood/ | | 6,365 |
| heatmor.com | / | | 6,208 |
| echemportal.org | /echemportal/substancesearch/substancesearchresult.action | | 5,668 |
| us.wow.com | /search | | 5,536 |
| yakimacleanair.org | 1 | | 4,955 |
| thecraftsmanblog.com | /5-worst-mistakes-of-historic-homeowners-part-4-plaster/ | | 4,765 |
| I.facebook.com | /l.php | | 4,585 |
| fkaa.com | / | | 4,357 |
| duckduckgo.com | 1 | | 3,933 |
| l.facebook.com | /lsr.php | | 3,742 |
| dsireusa.org | /incentives/incentive.cfm | | 3,537 |
| co.okaloosa.fl.us | /wsweb/index.html | | 3,500 |
| google.org | /publicalerts/alert | | 3,450 |
| | | | |