

New Partner Orientation

February 24, 2016





Today's Discussion

- SmartWay Partnership overview
- EPA and Partner role
- SmartWay benefits and value
 - Peer-reviewed tools give data you can use
 - Resources for your efficiency objectives
 - Collaboration among freight professionals
 - Partner recognition/awards
 - Brand value





Background

SmartWay was initiated in 2001 as a voluntary marketbased partnership program with members of the U.S. Freight industry to:

- Improve the reputation of the freight industry
- Improve the efficiency and competitiveness of the freight industry
- Reduce the release of harmful emissions









SmartWay = Freight Movement Efficiency

Goal: Move more freight, more miles, with less emissions and less energy

How: Accelerate adoption of advanced technologies and operational practices in the freight supply chain

Measured by saving:

- \$, Gallons of fuel, barrels of oil
- CO₂, NOx, PM emissions





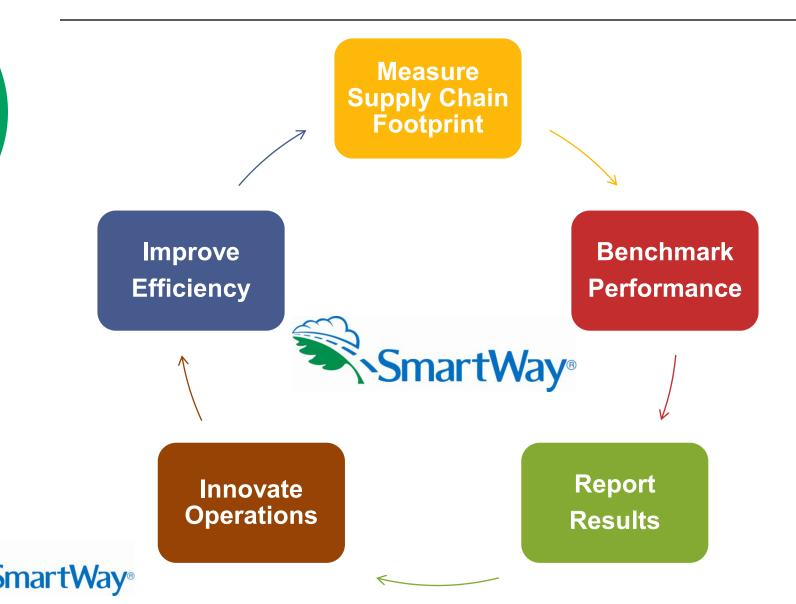


How SmartWay Works

- SmartWay provides a turn-key, uniform, integrated approach to assess supply chain efficiency and emissions
- EPA-provided standardized tools and methods to assess the environmental performance and to establish goals.
- SmartWay provides information on validated technology and strategies that can help partners achieve their environmental performance goals
- SmartWay provides recognition for top performing partners



How You Address Supply Chain Performance



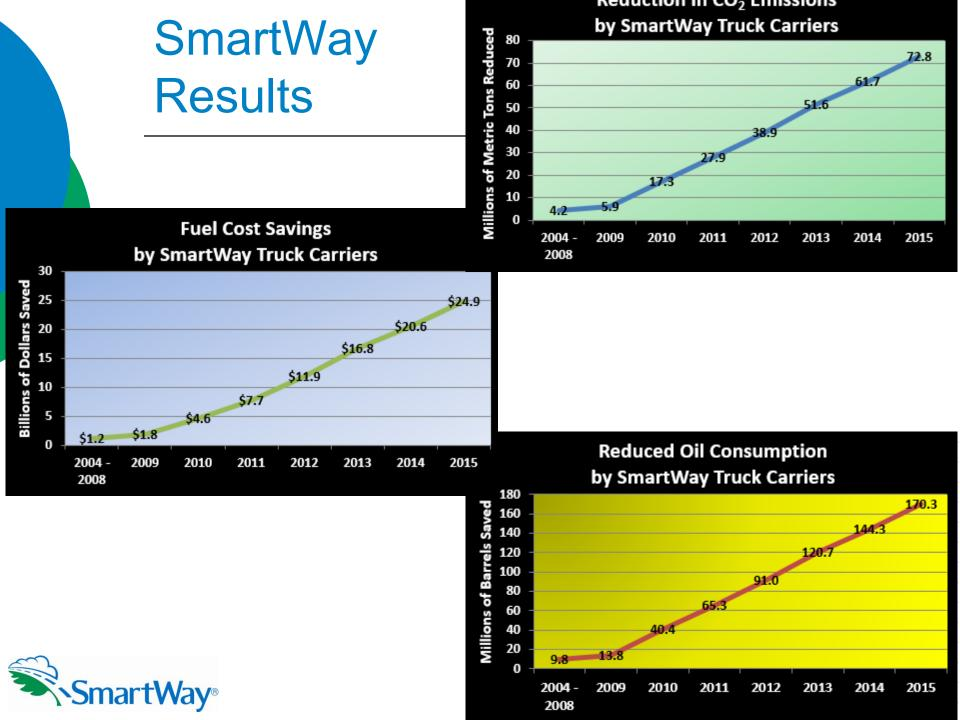
Why Participate?

Fuel Use = \$ = CO₂

Many SmartWay Shippers prefer or require SmartWay carriers

Shippers need carrier data for corporate sustainability reports, stockholder reports, media and customer relations, and multinationals face global regulations and requirements





SmartWay Roles



 Promote company participation in the Partnership.



- Assist Partners to <u>achieve goals</u> for reducing fuel usage, costs, and emissions.
- Provide companies with industrywide <u>performance benchmark</u> <u>data</u> as the data becomes available.

Performance Rankings							
Grams per Mile							
g/mile CO2 Rank ⊽	g/mile CO2 ⊊	g/mile NOx Rank ়	g/mile NOx ↓	g/mile PM10 Rank ↓	g/mile PM10 ↓	g/mile PM2.5 Rank ⊽	g/mile PM2.5 →
	15548		537.39		18.3428		17.7925
	18636		419.21		13.7775		13.3641
	16687		398.83		6.8604		6.6546
4	2375	5	29.5	5	1.2	5	1.2
3	2125	2	14.5	3	0.8	3	0.8
4	2375	4	24.5	5	1.2	4	1
4	2375	5	29.5	5	1.2	5	1.2
3	2125	3	19.5	3	0.8	3	0.8
4	2375	4	24.5	5	1.2	4	1
4	2375	4	24.5	5	1.2	5	1.2
3	2125	3	19.5	3	0.8	3	0.8
4	2375	4	24.5	5	1.2	4	1
2	1875	1	9.5	1	0.4	1	0.4
1	1625	1	9.5	1	0.4	1	0.4

Partner Roles

- <u>Each year</u>, gather information on your freight operations and <u>submit to EPA via EPA's SmartWay</u> <u>tools</u>, to create an environmental assessment
- Assign a <u>Working Contact</u> and an <u>Executive Contact</u>
 Working contact: typically performs SmartWay data collection and entry into the SmartWay reporting tool; should be familiar with the operations of the company and understand the freight data.
 - Executive contact: able to accept the terms and conditions of SmartWay
 Partnership on behalf of the company.






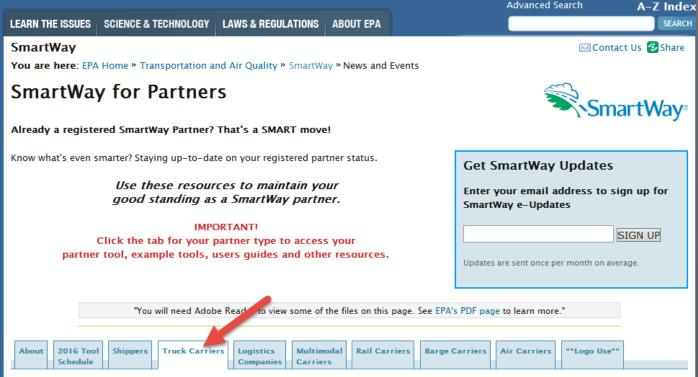
Partner Benefit:

Standardized Way To Look At Your Freight Operations

Tools, online guidance documents, and staff support aid your efforts for efficiency and carbon accounting







TRUCK CARRIER TOOLS AND RESOURCES

The Truck Tool contains everything you need to register for SmartWay and maintain your status as a Partner in good standing. The tool contains guidance on each page to help you submit your tool, including screen demos and definitions. This screen also contains user guides and worksheets for added support.

NOTE: <u>If your company has never submitted a Truck Tool before</u>, we recommend that you use the SmartWay Partner application process in the "For Carriers" section of this website by going to http://www3.epa.gov/smartway/forcarriers/index.htm.

TRUCK TOOL

- RIGHT CLICK THIS LINK AND SAVE the SmartWay Truck Tool to your computer (XLS) (10.1MB)
- RIGHT CLICK THIS LINK AND SAVE an example of the SmartWay Truck Tool (XLS) (11MB)

TRUCK TOOL USER GUIDES

Use these guides to understand the tool data entry and submission process. Note that the data worksheets are available in the appendices of the Quick Start Guide, and are no longer listed as stand-alone documents.

- Truck Carrier Partner 2.0.15 Tool: What's New in this version (PDF) (2 pp, 110K, January 2016)
- Truck Carrier Partner 2.0.15 Tool: Quick Start Guide (PDF) (54 pp, 884K, EPA-420-B-16-001, January 2016) Please
 surface before described to a set of the tool

Next Truck Tool Due Dates March 4, April 8, and May 6, 2016

Contact your Partner Account Manager if you don not know which group you are assigned to.

Group 1 Truck Carrier Tools Due on March 4, 2016

· 10 days left

www.epa.gov/smartway/ forpartners/index.htm

Methods and Data Quality

- SmartWay's uniform tools and methods transform Partner data so Partners can assess their efficiency and emissions performance, and then target opportunities to optimize their transportation supply chain functions
- Partners can see how they perform relative to similar Partners
- Shippers and Carriers can use this common platform to talk to one another about efficiency and emissions performance arising from goods transport

SmartWay Bernard Bar	g/mile CO2	g/mile	g/mile		g/mile			
	Rank 🖵		NOx Rank ়	g/mile	РМ10	g/mile	g/mile PM2.5 Rank ়	g/mile PM2.5 ⊸
Evaluation Medicate	4	2375	5	29.5	5	1.2	5	1.
Die einer für verbilte und verben, bezurrichten ger Nacht sigt, auf stangeben President für sint, eine of einer sonerne beföre. Bezurreg beföre allt beschäfte	6	3 2125	2	14.5	3	0.8	3	0.
Installing for the last and their Provide Antibular for compating and more Antiperiod and more and antiperiod and more Antiperiod and antiperiod antipe	4	2375	4	24.5	5	1.2	4	
Version and Marchand No Honory or California Marchanda Version To Marchand No Version To Marchand No Version To Marchand No Version To Marchand No Version To Marchand No Version To Marchand No Version To Marchand No	4	2375	5	29.5	5	1.2	5	1.

Data Quality Best Practices

 Our best practices guidance describes data quality best practices and showcases Partners having particularly good data quality processes

• You can download it at:

epa.gov/smartway/forpartners/ data-quality.htm















SmartWay[®] Transport Partnership: Driving Data Integrity in Transportation Supply Chains





SmartWay Reports for Carriers

1 Year-to-Year Comparison	2 Data Reports	B Performance Ranking
Compares annual data submissions	Displays your estimated emissions	Reveals emissions compared with peers
Info from current tool submission to info from previous data year	Internal metrics reports	SmartWay Carrier Performance Rankings
Located in the Tool (from HOME after data entry completed)	Located in the Tool (from HOME after data entry completed)	Ranking Category Report in Tool and link on the SmartWay website home page (under "For Partners")



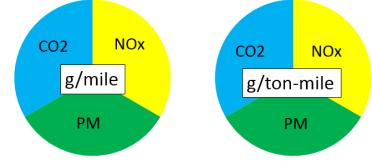
SmartWay Rankings

Why does SmartWay have rankings?

- #1 Reason Partners can benchmark, and improve.
- #2 Reason To provide Shippers with **standardized** data so hundreds of shippers don't ask a carrier for the same data over and over again.

Ranking is by Emission Metric and by SmartWay Category

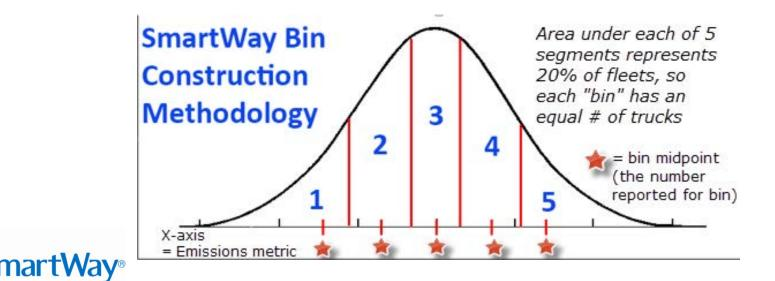
- Measures CO₂, PM, NO_x
 - by g/mile
 - by g/ton-mile
 - thus, 6 emission metrics total
- Truck fleets are categorized
 - By type (e.g., dry van, reefer, flatbed. tanker, auto carrier, etc.)
 - By use (e.g., truckload, dray, expedited, LTL, package, mixed)



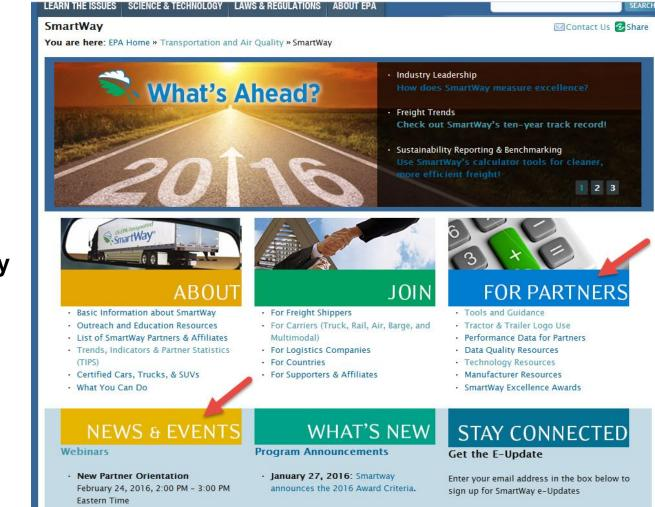


SmartWay Ranking Bins

- For <u>truck carriers and logistics companies</u>, a <u>distribution curve</u> is developed for each SmartWay category for each emission metric.
- SmartWay displays your results in one of <u>five "bins" or performance ranges</u>.
- SmartWay divides each curve such that each of bins is composed of <u>approximately</u> <u>20% of fleets</u>.
- SmartWay lists the high and low ranges of each bin, and displays the <u>midpoint</u> emission number publicly for each bin.
- All companies that fall into a particular bin have the <u>midpoint</u> of the bin displayed as their number (company's <u>exact</u> emissions are <u>not</u> publicly displayed).



Partner Benefit: Resources



www.epa.gov/smartway



CLICK HERE TO REGISTER

- Webinar Schedule
- SmartWay News

 January 7, 2016: The 2016 SmartWay Truck Carrier Tool, which utilizes Truck Carrier Partner data from the 2015 calendar year to assess environmental performance, is now available.

SIGN UP

Updates are sent as needed, but tend to average about one message per month. After you subscribe, you will receive a confirmation message.

Welcome Welcome Welco





SmartWay®

Fuel costs are one of the largest expenditures for fleets (and for owneroperators). In fact, fuel costs are the biggest expense after labour costs. As a driver, you have a significant role to play in reducing these costs through energyefficient driving practices.

This program is designed to give you tools and tips for saving fuel on the road.

Begin »

SmartDriver Training Module http://fleetsmartlearning.nrcan.gc.ca/Saba/Web/Main **Partner Benefit:** Collaboration

> SmartWay brings collaboration between industry and the public sector



- SmartWay brings collaboration between you and other companies within your sector
 - Smaller companies are able to learn from the experience of the larger companies



Partner Benefit: Recognition

- SmartWay Partner list
 - www.epa.gov/smartway/about/swawards.htm
- Partner profiles/website highlights
- Affiliate Challenge
- Partners and Affiliates as speakers/presenters
- SmartWay Logo
- Excellence Awards





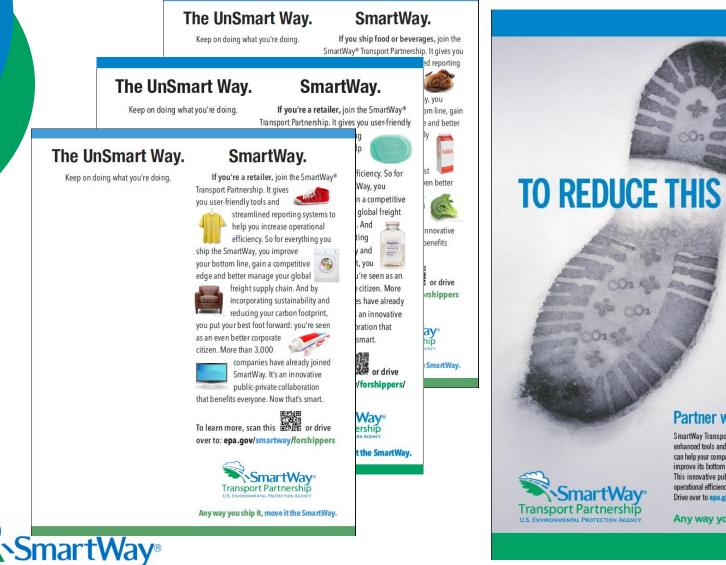
SmartWay Brand



LEVERAGED PR AND ADVERTISING



SmartWay Brand



AND SAVE THIS ...



Partner with SmartWay®

SmartWay Transport Partnership is the smarter way to ship goods. With enhanced tools and user-friendly reporting systems, the SmartWay program can help your company put its best foot forward to reduce its carbon footprint, improve its bottom line, and better manage its global freight supply chain. This innovative public-private collaboration helps your company increase operational efficiency, incorporate sustainability, and gain a competitive edge. Drive over to epa.gov/smartway to learn more.

Any way you ship it, move it the SmartWay.

Partner Logo Policy

SmartWay

o Partner Logo for All Partners

 Extends logo access to all participating Partners in good standing



 Allows SmartWay to recognize superior environmental Partner performance






Brand Promotion by Partners

 SmartWay Partners are invited to use the <u>brand</u> to showcase SmartWay

commitment & participation



- O Advertising
- Apparel (hats, t-shirts, uniforms)
- O Briefings and presentations
- O Business cards
- O Company web site
- O Company e-mail signatures
- O Educational materials
- Letterhead and stationery
- O Posters, internal signage
- O Promotional items, Brochures
- Spec sheets
- O SmartWay Designated truck labeling



SmartWay Global Status



Please remember...

- Pay attention to SmartWay emails.
- Make sure you don't treat our emails like spam.
- Have a current SmartWay contact and insure continuity of operations if you leave your position.
- Have a backup person in your organization.
- Save your SmartWay work in a folder.
- Use SmartWay for benchmarking and Improvement.
- Know who your Partner Account Manager is!
- If you have a question- don't hesitate: ask you Account Manager.





For more information:

www.epa.gov/smartway smartway_transport@epa.gov SmartWay Helpline 734-214-4767

www.epa.gov/smartway

...or drop me a line at walsh.mary@epa.gov

