

Downloading AVERT Files for Use in SMOKE

U.S. Environmental Protection Agency State Energy and Environment Program







Downloading AVERT Files for Use in SMOKE Overview

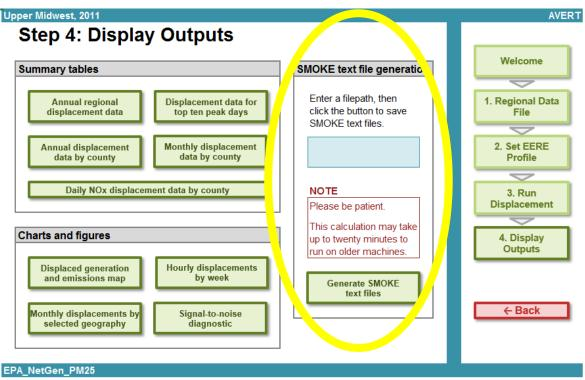
- The AVERT Main Module can produce output files for the **Sparse Matrix Operator Kernel Emissions (SMOKE)** modeling system, which is designed to create gridded, speciated, hourly emissions for input into air quality models such as CMAQ, REMSAD, CAMX and UAM
- For more
 information about
 SMOKE, visit
 https://www.cmasce
 nter.org/smoke/
- This training refers to the Excel version of the AVERT Main Module





Downloading AVERT Files for Use in SMOKE Select a Filepath

- AVERT's SMOKE text file generation can be found in Step 4: Display Outputs
- After running a displacement scenario, double-click the blue box to select the location where you would like to save the files

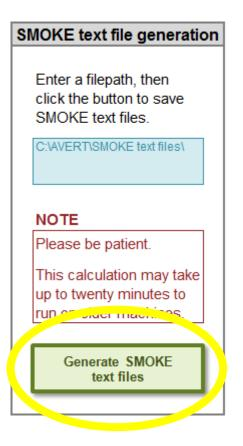






Downloading AVERT Files for Use in SMOKE Generate SMOKE Text Files

 After entering a filepath, click the button labeled "Generate SMOKE text files"

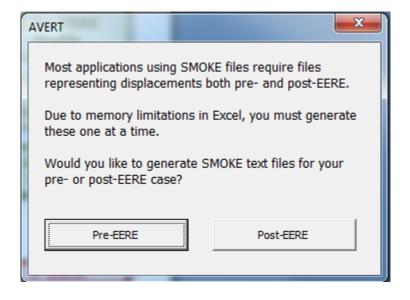






Downloading AVERT Files for Use in SMOKE Generate SMOKE Text Files

 A dialog box will appear asking you whether you want to generate SMOKE files for your pre-EERE or post-EERE case





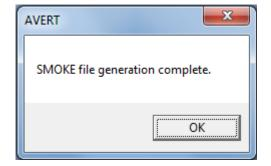


Downloading AVERT Files for Use in SMOKE Generate SMOKE Text Files

 After you select either pre-EERE or post-EERE, the file generation process begins, marked by an indicator in the task bar at the lower left hand corner of the window.



 A dialog box will appear when the process is complete.
 If you want both pre-EERE and post-EERE files, repeat the process.

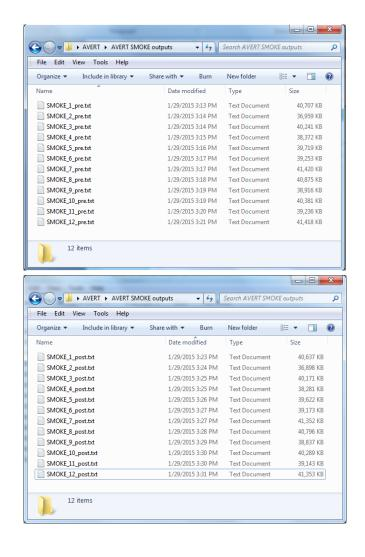






Downloading AVERT Files for Use in SMOKE Locate SMOKE Text Files

- The SMOKE output files will appear in the folder that you selected on slide 3 (Step 4: Display Outputs)
- Files are now ready for use in SMOKE

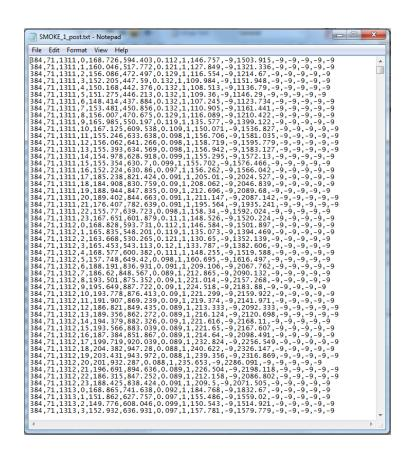






Downloading AVERT Files for Use in SMOKE About File Format

- Files are generated in Continuous Emissions Modeling (CEM) format—a format recognized by SMOKE
- Files have a .txt
 extension and can be
 viewed in a text editor
 such as Notepad
- Each row represents a single hour of data
- Values are commaseparated







Downloading AVERT Files for Use in SMOKE About File Format

Comma-separated fields in CEM format:

Position	Name	Туре	Description
А	ORISID	Char (6)	DOE Plant Identification Code (required) (should match the same field in
			the PTINV file in ORL format)
В	BLRID	Char (6)	Boiler Identification Code (required) (should match the same field in
			the PTINV file in ORL format)
С	YYMMDD	Int	Date of data in YYMMDD format (required)
D	HOUR	Integer	Hour value from 0 to 23
E	NOXMASS	Real	Nitrogen oxide emissions (lbs/hr) (required)
F	SO2MASS	Real	Sulfur dioxide emissions (lbs/hr) (required)
G	NOXRATE	Real	Nitrogen oxide emissions rate (lbs/MMBtu) (not used by SMOKE)
Н	OPTIME	Real	Fraction of hour unit was operating (optional)
1	GLOAD	Real	Gross load (MW) (optional)
J	SLOAD	Real	Steam load (1,000 lbs/hr) (optional)
K	HTINPUT	Real	Heat input (mmBtu) (required)
L	HTINPUTMEASURE	Character(2)	Code number indicating measured or substituted, not used by SMOKE
M	SO2MEASURE	Character(2)	Code number indicating measured or substituted, not used by SMOKE
N	NOXMMEASURE	Character(2)	Code number indicating measured or substituted, not used by SMOKE
0	NOXRMEASURE	Character(2)	Code number indicating measured or substituted, not used by SMOKE
Р	UNITFLOW	Real	Flow rate (ft ³ /sec) for the Boiler Unit (optional; must be present for all
			records or not any records – not yet used by SMOKE)
Q	PM25MASS	Real	PM _{2.5} emissions (lbs/hr) (optional)



Excerpted from the SMOKE User's Manual, found at www.cmascenter.org/smoke



Downloading AVERT Files for Use in SMOKE More Information

 AVERT User Manual, found at www.epa.gov/avert

 SMOKE User's Manual, found at www.cmascenter.org/smoke

