# EPA Brownfields Grant Programs EPA New England Contacts

### **BROWNFIELDS**

(Broun' fields) n.

Real property, the expansion, redevelopment, or reuse of which may be complicated by the presence or potential presence of a hazardous substance, pollutant, or contaminant.

#### **GRANT PROGRAMS:**

- Assessment
- Cleanup
- Revolving Loan Fund
- Multipurpose
- Job Training



Photo: East Hartford, CT ~ Connecticut River Academy

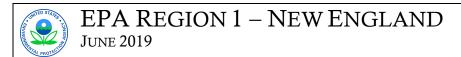
## **EPA New England Brownfields Contacts**

- Jim Byrne
   Cleanup & State Program
   (617) 918-1389
   <u>byrne.james@epa.gov</u>
   Frank Gardner
   Brownfields Coordinator
- Jessica Dominguez
   Land Revitalization Coordinator
   (617) 918-1627
   <u>dominguez.jessica@epa.gov</u>
- Joe Ferrari
   Revolving Loan Fund
   (617) 918-1105
   <u>ferrari.joe@epa.gov</u>

- Frank Gardner
   Brownfields Coordinator
   (617) 918-1278
   gardner.frank@epa.gov
- Chris Lombard
  Assessment &
  Communications
  (617) 918-1305
  lombard.chris@epa.gov
- Amy Jean McKeown
   Historic Preservation Act &
   Tribal Program
   (617) 918-1248
   mckeown.amyjean@epa.gov

- Dorrie Paar
   National Panel Coordinator,
   Petroleum, & AAI
   (617) 918-1432
   paar.dorrie@epa.gov
- Alan Peterson
   Targeted Brownfields
   Assessments (TBA)
   (617) 918-1022
   peterson.alan@epa.gov
- Dan Rodriguez
  Job Training
  (617) 918-1060
  rodriguez.danny@epa.gov

Grant Administration Specialists  Mail Code: 05-1			Quality Assurance Project Plan (QAPP) Review  Send QAPPs to: Your Brownfield Project Officer, and cc Dr. Conlon.
	Monique Lloyd lloyd.monique@epa.gov	(617) 918-1976	U.S. EPA Office of Environmental Measurement and Evaluation 11 Technology Drive
	Diane Culhane culhane.diane@epa.gov	(617) 918-1975	North Chelmsford, MA 01863 (617) 918-8335 conlon.nora@epa.gov
	Cheryl Scott scott.cheryl@epa.gov	(617) 918-1174	Websites
	Brian Tocci tocci.brian@epa.gov	(617) 918-1979	EPA New England Brownfields New Grantee Training
	Katonya Parker parker.katonya@epa.gov	(617) 918-1967	EPA New England Brownfields
	Julie Ross ross.julie@epa.gov	(617) 918-1317	EPA Brownfields
			Smart Growth
			Cleanups In My Community
			What's New
			To sign up for EPA New England's "What's New" e-mail update that always has the latest information, go to: <a href="https://www.epa.gov/brownfields/whats-new-brownfields-and-land-revitalization-new-england">https://www.epa.gov/brownfields/whats-new-brownfields-and-land-revitalization-new-england</a> and click on "Add Me".



# EPA Brownfields Grant Programs State Brownfields Contacts

#### **BROWNFIELDS**

(Broun' fields) n.

Real property, the expansion, redevelopment, or reuse of which may be complicated by the presence or potential presence of a hazardous substance, pollutant, or contaminant.

### **GRANT PROGRAMS:**

- Assessment
- Cleanup
- Revolving Loan Fund
- Multipurpose
- Job Training



Photo: Gardiner, ME ~ Kidney Care Center

## **State Brownfields Coordinators**

#### **Connecticut**

Mark R. Lewis

Office Affairs & Land Management CT Dept. of Energy & Environmental Protection 79 Elm Street Hartford, CT 06106-5127 (860) 424-3768 mark.lewis@ct.gov

#### **Massachusetts**

Angela Gallagher

MA Dept. of Environmental Protection Bureau of Waste Site Cleanup 20 Riverside Drive Lakeville, MA 02347 (508) 946-2790 angela.gallagher@state.ma.us

#### Maine

**Nick Hodgkins** 

ME Dept. of Environmental Protection Bureau of Remediation & Waste Management 17 State House Station 28 Tyson Drive Augusta, ME 04333-0017 (207) 592-0882 nick.hodgkins@maine.gov

#### **New Hampshire**

**Michael McCluskey** 

NH Dept. of Environmental Services
Hazardous Waste Remediation Bureau
P.O. Box 95
29 Hazen Drive
Concord, NH 03302-0095
(603) 271-2183
michael.mccluskey@des.nh.gov

EPA Region 1 – New England 5 Post Office Square, Suite 100, Mail Code: 07-3 Boston, MA 02109-3912 EPA New England Brownfields Webpage

#### **Rhode Island**

#### **Kelly Owens**

RI Dept. of Environmental Management Office of Waste Management 235 Promenade Street Providence, RI 02908-5767 (401) 222-2797 x7108 kelly.owens@dem.ri.gov

#### Vermont

## Patricia Coppolino

VT Dept. of Environmental Conservation Waste Management & Prevention Division 1 National Life Drive – Davis 1 Montpelier, VT 05620-3704 802-249-5822

patricia.coppolino@state.vt.us

## **Working With Your State**

**Assessment:** As you begin to plan activities to initiate your assessment grant, keep in mind that it is very important to involve your state brownfields project manager. With the exception of Massachusetts, every state will assign a State Project Manager to your grant. This ensures that the assessment will be done according to state regulations. Give the state contact person a call to initiate a kick-off meeting. Also, as a reminder, the state will approve your petroleum sites.

**Cleanup:** All of the New England states have different approaches to cleanup and you will need to know the particulars of your state. It is a term and condition of your grant that your site enter the state's voluntary cleanup program.

It is imperative that you coordinate with the state on your cleanup plan. Every state (with the exception of Massachusetts) will assign a State Project Manager to your cleanup grant.

The *first step* in your cleanup planning under this grant should be a kick-off meeting that involves both your EPA Project Officer and your State Project Manager. It is your responsibility to arrange this meeting.

Review the **Brownfields Cleanup Grants Major** Tasks checklist posted on the New Grantee Training webpage. It outlines activities that must be performed under the grant.

Keep your Project Officer and State Project Manager involved at every stage of your cleanup to ensure that all activities are eligible and will be reimbursed.

## **State Brownfields Websites**

**Connecticut** 

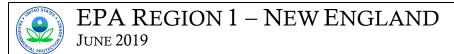
**Maine** 

**Massachusetts** 

**New Hampshire** 

**Rhode Island** 

**Vermont** 



# **EPA Brownfields Grant Programs**

## Assessment Grants

#### **BROWNFIELDS**

(Broun' fields) n.

Real property, the expansion, redevelopment, or reuse of which may be complicated by the presence or potential presence of a hazardous substance, pollutant, or contaminant.

### **GRANT PROGRAMS:**

- Assessment
- Cleanup
- Revolving Loan Fund
- Multipurpose
- Job Training




Photo: Worcester, MA ~ Table Talk

## **Eligible Sites**

Once you have identified a site you want to assess, your EPA Project Officer must make an eligibility determination. For a site to be eligible, it must meet the definition of a Brownfields provided in the Brownfields law (see above). However, not all sites that meet this definition are eligible and several factors need to be considered in this determination. For example:

Properties are ineligible if they are listed on the National Priorities List, or if a facility on the property is subject to an administrative order, court order, consent decree, or is subject to the jurisdiction, custody or control of the U.S. government.

Some properties may require a "property-specific determination" (or "add back") due to other EPA programs being involved on the property. For these properties, you will need to provide additional information to EPA so that it may approve site work.

Other properties, such as a municipally-owned landfill or DPW site, may not be eligible if the municipality is the grantee, and caused any of the contamination.

Also, properties that a grantee purchased or took through donation may not be eligible depending on the date and nature of acquisition.

**Petroleum sites** have other issues to consider. The site must be relatively low risk as compared with other petroleum sites in the state. Also, there must not be a viable responsible party associated with the site. This means past owners will need to be identified to determine if they are not financially able to assess and cleanup the property.

Your EPA Project Officer and your state petroleum contact will assist you in identifying the information that needs to be provided to make final site eligibility determinations. EPA approves the eligibility of hazardous substances sites, and your state approves the eligibility of petroleum sites (with copies to EPA).

Your EPA Project Officer will discuss with you the information that is needed to make this eligibility determination.

## **Environmental Site Assessment (ESA)**

### **Phase I Assessments**

A Phase I environmental site assessment (ESA) is an investigation into a property's environmental condition. This includes an analysis of a property's paper trail, a site visit and other activities. During a Phase I assessment, information on historic property use is compiled including which hazardous substances may have been used, stored or disposed of at the site and what structures existed on site. Information on underground uses such as storage tanks is also collected. Property boundaries are defined through maps, and possible sources of contamination outside of the brownfields site are identified.

Phase I assessments must be conducted utilizing the most recent "All Appropriate Inquiries" standard. EPA recognizes two ASTM International Standards as compliant with the AAI requirements: ASTM E1527-13 "Standard Practice for Environmental Site Assessments: Phase I Environmental Site Assessment Process" and E2247-08 "Standard Practice for Environmental Site Assessments: Phase I Environmental Site Assessment Process for Forestland or Rural Property."

For all Phase I site assessments conducted using EPA Brownfields Assessment Grant funds, the grantee program manager must sign and submit Form EPA 560-R-11-030 **before** the Phase I report can be finalized. This firm affirms that the All Appropriate Inquiry requirements were met for Phase I assessment on the property.

## **Cleanup and Reuse Planning**

Once the extent of contamination has been sufficiently delineated, assessment grant funds may be used to analyze cleanup alternatives and reuse options for the property. From this analysis, draft cleanup alternatives and site remediation plans may then be developed.

## **Phase II Assessments**

Pending the findings of the Phase I ESA, a Phase II ESA may be conducted.

Prior to conducting any sampling, a Quality Assurance Project Plan (QAPP) is required: A Quality Assurance Project Plan documents the planning, implementation, and assessment procedures for a particular project, as well as any specific quality assurance and quality control activities. It integrates all the technical and quality aspects of the project in order to provide a "blueprint" for obtaining the type and quality of environmental data and information needed for a specific decision or use. All work performed or funded by EPA that involves the acquisition of environmental data must have an approved Quality Assurance Project Plan.

During Phase II environmental site assessments, your contractor will determine the type and extent of environmental contamination at a site. Samples are taken of soil and groundwater, concentrating on areas and contaminants of concern that were identified during the Phase I assessment. Any structures, storage tanks, or waste disposal areas are also analyzed. A geophysical investigation may be conducted, along with any other tests needed to determine the nature and extent of contamination at the site.

Based on the test results, recommendations for either further testing or for remediation of the property will be provided.

#### Remember:

Your EPA Project Officer must approve <u>each phase</u> of work, at each site where you intend to spend EPA funding, prior to initiating those activities.

## **Planning Activities**

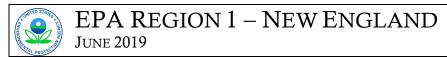
Revitalizing a brownfield starts with understanding how the community's site reuse goals align with local economic, infrastructure, social and environmental conditions. Specific planning activities will help your community determine which reuses are feasible for the site. The reuse influences site assessment and cleanup decisions.

Good news! Planning activities that focus on brownfields reuse are eligible under an EPA Brownfields Assessment Grant. Here are 10 fact sheets that explain eligible site planning activities to initiate brownfields revitalization and prepare a site for redevelopment. Planning activities to initiate brownfields revitalization:

- Site Reuse Assessment
- Land Use Assessment
- Market Study
- Infrastructure Evaluation
- Community Health Assessment
- Site Disposition Strategy

Planning activities to prepare your brownfields site for redevelopment:

- Site Reuse Vision
- Revitalization Plan
- Resource Roadmap
- Evaluation of Market Viability



## EPA Brownfields Grant Programs Quality Assurance Project Plans (QAPPs)

#### **BROWNFIELDS**

(Broun' fields) n.

Real property, the expansion, redevelopment, or reuse of which may be complicated by the presence or potential presence of a hazardous substance, pollutant, or contaminant.

#### **GRANT PROGRAMS:**

- Assessment
- Cleanup
- Revolving Loan Fund
- Multipurpose
- Job Training



Photo: Lincoln, NH ~ RiverWalk Resort

## **Quality Assurance Project Plans**

A Quality Assurance Project Plan (QAPP) is a planning document, made up of many sections, that addresses the quality of the analytical data being generated for your project. These sections can be separated into two areas of the work being performed. One area focuses on the sampling and analysis plan for the specific site you are working on, and the other area focuses on all the routine quality assurance practices and standard operating procedures used in the collection and analysis of the environmental samples.

Each town, city, regional planning agency, state or tribe, utilizing EPA funds to conduct sampling and analysis activities must submit a QAPP to EPA for review and approval *prior* to the commencement of any field work.

The QAPP is developed and prepared by the consulting firm you hire to perform the work. We recommend that you include QAPP language in your Request for Proposals (RFP) to ensure that responding firms are aware of this requirement (see below for reference to include).

In order to help streamline the QAPP development process, EPA New England has developed a Brownfields QAPP Program. This program takes advantage of the two areas of focus in the QAPP, and separates them into two distinct documents, a "generic" QAPP capturing all the routine practices and procedures, and a site-specific QAPP addendum capturing the sampling and analysis plan for the individual site.

Since the generic QAPP is routine to all Brownfields projects, it only needs to be generated once and can then be maintained over time to remain current. Once a consultant's generic QAPP is in place and approved by EPA, that consultant can immediately begin planning site work on any Brownfields grant. EPA New England actively encourages consultants to take advantage of the Brownfields QAPP Program. It effectively places more emphasis on the planning of data collection projects, and ultimately saves time, money and paper along the way.

Your consultant will provide you with a CD copy of their approved generic QAPP at the beginning of the grant. Note, if your consultant does not already have an approved generic QAPP, they can work directly with EPA on its preparation and approval.

Your consultant will provide copies of each site-specific QAPP addendum to you, your EPA Project Officer, the EPA QA Coordinator (Dr. Nora Conlon), and the state Project Manager. Nora and her staff (along with the

state if they are involved) will review the document, suggest changes or additions, and provide approval. Once the site-specific QAPP addendum is finalized, your EPA Project Officer will send you an approval memo through the email. **Field work cannot begin until you receive this approval.** Please let your EPA Project Officer know as soon as you can when a site-specific QAPP addendum will be submitted so that this review can be scheduled.

## **Quality Assurance Project Plan Contact and References**

For questions on the Brownfield QAPP Program or other QAPP-related questions and information, please contact:

#### Dr. Nora Conlon

U.S. EPA Office of Environmental Measurements and Evaluation
11 Technology Drive (Mail Code EQA)
North Chelmsford, MA 01863
(617) 918-8335
conlon.nora@epa.gov

#### Reference to include in your RFPs:

1. EPA-New England, Region 1 Guidance for Planning and Documenting Brownfields Projects; Generic Quality Assurance Project Plans and Site-Specific QAPP Addenda.

https://www.epa.gov/quality/region-1-quality-systems-documents

## EPA Brownfields Grant Programs Cleanup and Revolving Loan Fund Grants

#### **BROWNFIELDS**

(Broun' fields) n.

Real property, the expansion, redevelopment, or reuse of which may be complicated by the presence or potential presence of a hazardous substance, pollutant, or contaminant.

#### **GRANT PROGRAMS:**

- Assessment
- Cleanup
- Revolving Loan Fund
- Multipurpose
- Job Training



Photo: Pawtucket, RI ~ Festival Pier

## **Cleanup Grants**

During the competitive process, your site was approved for cleanup funds so that additional site eligibility approvals are not necessary.

All of the New England states have different approaches to cleanup, and you will need to know the particulars of your state. It is a *term and condition* of your grant that your site enter the appropriate state's voluntary cleanup program. It is imperative that you coordinate with the state on your cleanup plan. Every state (with the exception of Massachusetts) will assign a State Project Manager to your cleanup grant.

The *first step* in your cleanup planning under this grant should be a kick-off meeting that involves both your EPA Project Officer and your State Project Manager. It is your responsibility to arrange this meeting.

Review the <u>Brownfields Cleanup Grants Major Tasks</u> checklist that is available on the New Grantee Training website.

It outlines activities that must be performed under the grant. During your initial kick-off meeting, utilize the checklist to ensure that all parties understand the roles that each of them must perform. Many of the tasks on this list can be done concurrently.

Keep your EPA Project Officer and State Project Manager involved at every stage of your cleanup to ensure that all activities are eligible for reimbursement. One of the best ways to do this is to cc everyone when you send out an email.

Remember that EPA looks to the successful completion of your cleanup to make our annual cleanup complete goals. In order to do this, you (or your contractor) must enter the appropriate data in ACRES in a timely fashion. Refer to the ACRES Quick Reference Guide in your green folder to help get you started.

## **Revolving Loan Fund Grants**

Since you applied for your Revolving Loan Fund grant on a community-wide basis, none of your potential sites were reviewed for eligibility. A site and borrower or subgrantee eligibility determination must be completed for each loan or subgrant. Remember that sites which are contaminated by petroleum must be reviewed and approved by the state.

The first step to be taken in managing your grant is to hold a kick-off meeting. You will need to invite all the parties involved in managing both the technical and financial aspects of your revolving loan fund. During that meeting various marketing strategies will be discussed to assist you in making your first loan or subgrant as quickly as possible.

As in a cleanup grant, the state will play an important role in your RLF grant. Review the information above regarding the assignment of a State Project Manager.

Review the <u>Brownfields Revolving Loan Fund Major</u> <u>Tasks</u> checklist for all the activities that must be performed for each site cleanup. Many of these tasks may be done concurrently. This checklist is also available on the New Grantee Training website.

## EPA Brownfields Grant Programs Award Process and Developing a Workplan

### **BROWNFIELDS**

(Broun' fields) n.

Real property, the expansion, redevelopment, or reuse of which may be complicated by the presence or potential presence of a hazardous substance, pollutant, or contaminant.

## **GRANT PROGRAMS:**

- Assessment
- Cleanup
- Revolving Loan Fund
- Multipurpose
- Job Training



Photo: Gilford, NH ~ Marriott

## **Award Process**

Before you can receive your funding, you must submit a pre-award package consisting of forms, a workplan and a budget. You will also need to have an active registration in <a href="www.SAM.gov">www.SAM.gov</a>.

When your work plan and forms are complete, send a copy of the entire pre-award package to your Brownfields Project Officer. For your convenience, pre-award package forms can be found on the Brownfields New Grantee Training website.

After review, your grants specialist may ask you to make changes or resubmit one or more of the forms. Once everything is completed, a grants specialist will prepare and mail to you the award documents for signature. These documents will include the terms and conditions for your award. Read these carefully and if you have any questions, give your project officer a call.

You do not have to counter sign your award document and return to EPA in order to finalize the agreement. However, you must demonstrate your commitment to carry out the award by either:

- 1) Drawing down funds within 21 days after the EPA award mailing date; or
- 2) Not filing a notice of disagreement with the award terms and conditions within 21 days after the EPA award mailing date.

## **Developing a Workplan**

As part of the pre-award package, you need to prepare a work plan describing the tasks and activities you will be performing. The work plan is the narrative portion of your application package that includes a task-by-task description of how you will spend your EPA funds. It is not a resubmission of the proposal that you submitted.

Download the template that is available on the Brownfields New Grantee Training website.

## **Supplemental Budget Information**

If you are including personnel, supplies or travel costs in your budget, you must provide additional information. **Budget Attachment 1** must be filled out for every task.

Use the budget template that is available on the New Grantee Training website.

## **Pre-Award Costs**

It is possible to incur costs prior to award and then be reimbursed for them <u>after</u> the award has been made. Include a statement in your workplan that you would like to incur pre-award costs and explain what activities you will be doing. These costs must be approved in *writing* by your project officer PRIOR to incurrence.

## **Intergovernmental Review**

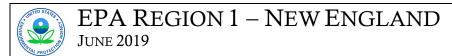
Applicants from **New Hampshire** must submit their workplans to the appropriate state office for review and approval. EPA must receive the approval letter from the state before we can award the grant. Send your draft workplan to the state office as soon as you prepare it. The list of state contacts are listed at <a href="http://www.whitehouse.gov/omb/grants\_spoc">http://www.whitehouse.gov/omb/grants\_spoc</a>

## **Environmental Results**

EPA measures the results of your brownfields work in terms of "outputs" and "outcomes". Your work plan, and project reporting under the grant, will both need to address these measures, so EPA can in turn report on the accomplishments of the entire program.

The term "output" means an environmental activity, effort, and/or associated work products related to an environmental goal or objective, that will be produced or provided over a period of time or by a specified date. Outputs may be quantitative or qualitative but must be measurable during an assistance agreement funding period.

The term "outcome" means the result, effect or consequence that will occur from carrying out an environmental program or activity that is related to an environmental or programmatic goal or objective. Outcomes must be environmental, behavioral, health-related or programmatic in nature, must be quantitative, and not necessarily be achievable within an assistance agreement funding period.



# EPA Brownfields Grant Programs Reporting Requirements

#### **BROWNFIELDS**

(Broun' fields) n.

Real property, the expansion, redevelopment, or reuse of which may be complicated by the presence or potential presence of a hazardous substance, pollutant, or contaminant.

### **GRANT PROGRAMS:**

- Assessment
- Cleanup
- Revolving Loan Fund
- Multipurpose
- Job Training



Photo: Saxtons River, VT ~ Main Street Arts

## **Quarterly Reports**

Quarterly Reports are required to document progress toward achieving your project goals and milestones. Reports are due Quarterly (30 days after the end of each reporting period). The reporting periods are:

- October 1 December 31
- January 1 March 31
- April 1 June 30
- July 1 September 30

Assessment & Cleanup grantees generate their Quarterly Reports electronically using the quarterly reporting function in ACRES. The RLF template is available on the <u>Grantee Forms & Reporting</u> webpage.

Reports are submitted by email to:

Your Brownfields Project Officer
 (See EPA New England Contacts handout for individual email addresses.)

## **MBE/WBE Reports**

MBE/WBE Reports (EPA Form 5700-52A) document progress toward reaching the Minority Business Enterprise (MBE)/Womens' Business Enterprise (WBE) "fair share" goals/objectives contained in your cooperative agreement.

Please refer to your Administrative Terms and Conditions for your grant's reporting periods.

The form is available on the <u>Grantee Forms & Reporting</u> webpage.

Reports are submitted by email to:

- MBE/WBE Coordinator Larry Wells (<u>mbewbereport.r1@epa.gov</u>)
- Your Brownfields Project Officer

EPA Region 1 – New England 5 Post Office Square, Suite 100, Mail Code: 07-3 Boston, MA 02109-3912 EPA New England Brownfields Webpage

## **Federal Financial Report**

Federal Financial Reports (SF-425) is due within 90 days after the end of the grant budget period per the Terms & Conditions.

The form is available on the <u>Grantee Forms & Reporting</u> webpage.

Reports are submitted by email to:

- Las Vegas Finance Center (Sharen Rheinhardt) lvfc-grants@epa.gov
- Your Brownfields Project Officer

## **ACRES**

The Assessment, Cleanup and Redevelopment Exchange System (ACRES) is the official database of record for EPA's Brownfields program. In other words, ACRES is the means by which EPA tracks the accomplishments of the Brownfields program and demonstrates where and how grant funding is spent. Your job is to enter your accomplishments into this database for each property that benefits from your grant.

Updates to the database are required when:

- Assessments are started and/or completed
- Cleanups are started and/or completed
- When new information is available (funding sources, redevelopment stages, etc.)
- Any other major milestones

#### Minimum reporting includes:

- Property name, address, acreage, zip code, and parcel number(s)
- State/Tribal program enrollment information
- Assessment start date, completion date, funding amounts, and findings
- Cleanup start date, completion date, funding amounts, and institutional controls/engineering controls
- Redevelopment information as it applies to the properties assessed or cleaned up
- Jobs and other funding leveraged by grant activities

Access the ACRES database from the ACRES log-in page at <a href="https://cfext.epa.gov/acres/index.cfm">https://cfext.epa.gov/acres/index.cfm</a>.

- **Current Users** Login to <u>ACRES</u> using your current username and password.
- New Users If you are new to ACRES, click on the "New to ACRES" link to set-up your account. Follow the steps in the ACRES Quick Reference Guide in your green folder.

The data you enter into ACRES are automatically forwarded to your Project Officer for review and then on to the ACRES Database Manager for uploading into the ACRES database.

#### Need Help with ACRES?

- ACRES Help & Information on ACRES training and webinars
   https://www.epa.gov/brownfields/brownfieldsonline-acres-training
- ACRES Help Desk 703-284-8212, acres\_help@epa.gov
- Frank Gardner, Regional ACRES Lead 617-918-1278, gardner.fank@epa.gov