

Accounting for Organic Compound Volatility in Standard Emissions Speciation Profiles, Databases and Models

George Pouliot, Ben Murphy, Havala Pye, Momei Qin, Quanyang Lu, Allen Robinson



Final Report SPECIATE Version 5.0 Database Development Documentation





June 2019

Emission Inventory Conference Dallas Texas July 29-August 2, 2019

Office of Research and Development Computational Exposure Division



Outline

- What we have learned about semi-volatile VOCs and intermediate volatility VOCs (IVOCs) from the laboratory measurements of combustion
- Example of how Volatility Basis Set (VBS) improves air quality modeling
- Updates to SPECIATE for combustion profiles
- Where do we go from here



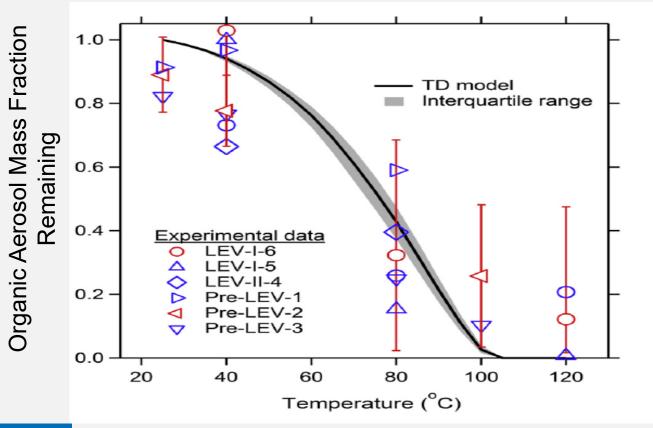
Definitions

- **VBS**: Volatility Basis Set (ordered from low to high volatility)
 - -LVOCs: low volatility organic compound (particle at ambient conditions)
 - -SVOCs: semi-volatile organic compounds
 - –**IVOCs**: intermediate volatility organic compounds
 - –**VOCs**: Volatile Organic Compounds as defined by EPA



Chamber and Lab Measurements of Primary Organic Aerosol Gas-Particle Partitioning:

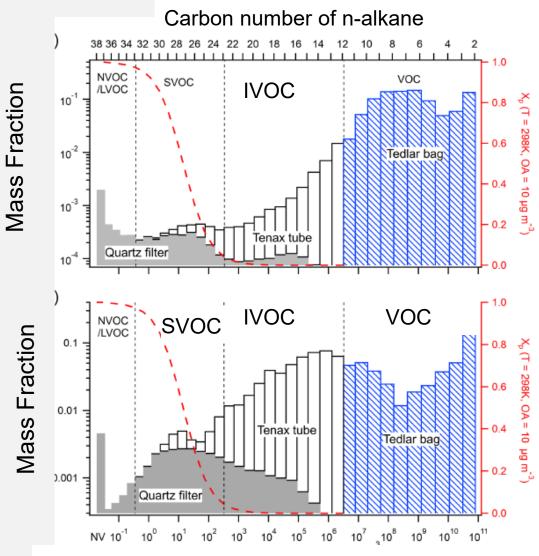
Particle emissions respond to temperature when measuring emission rates in a lab



May, et. al. "Gas-particle partitioning of primary organic aerosol emissions: (1) Gasoline vehicle exhaust' Atmospheric Environment. 2013.

EPA United States Environmental Protection Agency Agency Accounting for intermediate volatility

SOA precursors



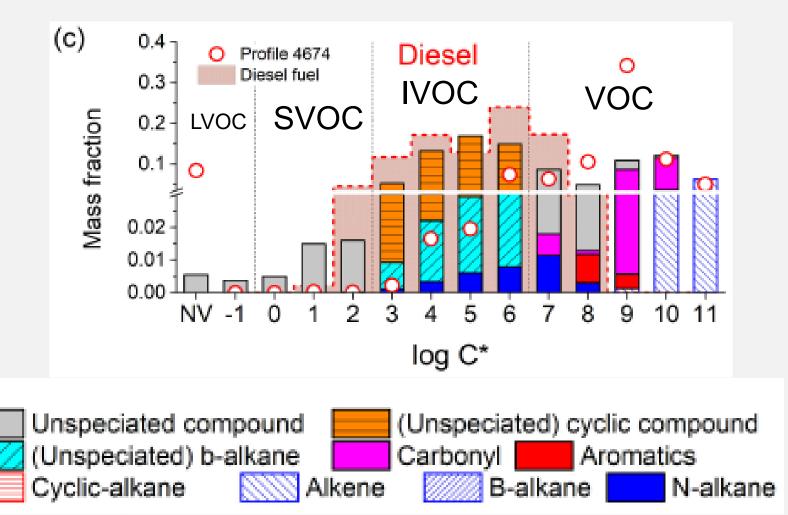
Lu, et. al. "Comprehensive organic emission profiles for gasoline, diesel, and gasturbine engines including intermediate and semi-volatile organic emissions." **Atmospheric Chemistry &** Physics. 2018 IVOC do not partition to the aerosol phase at ambient conditions

Saturation concentration (C*, ug/m3)

diesel

gasoline

SEPA Median volatility distribution of organic emissions for on-road diesel engine



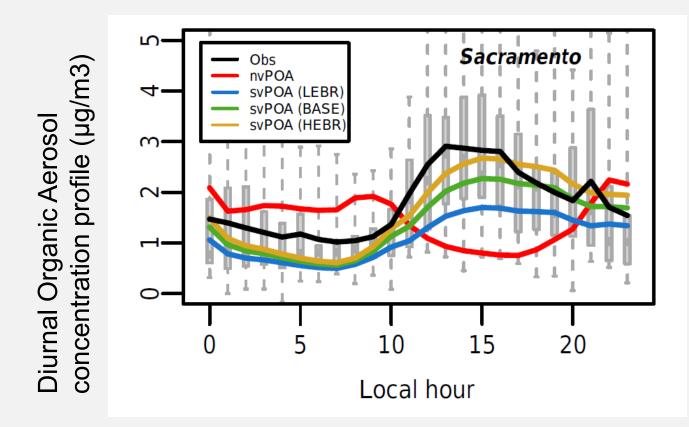
Lu Q, Zhao Y, Robinson AL. Comprehensive organic emission profiles for gasoline, diesel, and gasturbine engines including intermediate and semi-volatile organic compound emissions. Atmospheric Chemistry and Physics. 2018 Dec 12;18(23):17637-54.

5



6

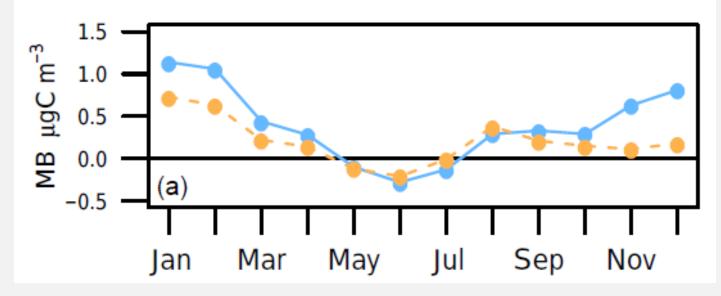
Accounting for organic aerosol volatility improves air quality model performance in CALNEX case



Murphy BN, Woody MC, Jimenez JL, Carlton AM, Hayes PL, Liu S, Ng NL, Russell LM, Setyan A, Xu L, Young J. Semivolatile POA and parameterized total combustion SOA in CMAQv5. 2: impacts on source strength and partitioning. Atmospheric Chemistry and Physics. 2017 Sep 20;17(18):11107-33.



Accounting for organic aerosol volatility improves air quality model performance CONUS 2011 simulation



Organic Carbon mean bias the nvPOA (blue) and LEBR (orange) cases throughout the 2011 simulation.

Murphy BN, Woody MC, Jimenez JL, Carlton AM, Hayes PL, Liu S, Ng NL, Russell LM, Setyan A, Xu L, Young J. Semivolatile POA and parameterized total combustion SOA in CMAQv5. 2: impacts on source strength and partitioning. Atmospheric Chemistry and Physics. 2017 Sep 20;17(18):11107-33.



Therefore...



Critical Review pubs.acs.org/est

Review of Urban Secondary Organic Aerosol Formation from Gasoline and Diesel Motor Vehicle Emissions

Drew R. Gentner,*^{†,‡} Shantanu H. Jathar,[§] Timothy D. Gordon,^{||,⊥} Roya Bahreini,[#] Douglas A. Day,^{||,∨} Imad El Haddad,^O Patrick L. Hayes,[♠] Simone M. Pieber,^O Stephen M. Platt,[●] Joost de Gouw,^{||,⊥} Allen H. Goldstein,^{\triangle , \triangle} Robert A. Harley,[♦] Jose L. Jimenez,^{||,∨} André S. H. Prévôt,^O and Allen L. Robinson[□]

- Comprehensive emissions data: The next generation of chemistry models will need more comprehensive emissions data. Historically, inventories have focused on including VOC because of their contribution to atmospheric reactivity and ozone formation. However, lower volatility species (e.g., IVOC) with lower emission rates disproportionally contribute to SOA formation. More measurements are needed of these emissions, and they need to be formally included in inventories.
- PM2.5 and VOC no longer independent pollutants from combustion sources and their lumping approach needs to be reexamined
- Organic combustion emissions need to be represented in a new paradigm: a continuum of volatility from little or none (particle) to complete volatility (gas)



What we do now in CMAQ 5.3

- VBS profiles (that we have developed) are directly included into the model with the requirement that the emissions from a source with a VBS profile are a separate sector input. CMAQ does the speciation internally.
- However, it make better sense to do the VBS speciation (just like all other speciation) using SPECIATE, speciation tool, and SMOKE and then provided VBS speciated emissions to CMAQ.



10

More information needed (depending on measurement method) when creating profiles for the SPECIATE database

Profile Table

- -Sample temperature (i.e. filter)
- -Sample relative humidity
- -Particle Loading (i.e. concentration) (ug/m3)
- -Organic Loading (i.e. concentration) (ug/m3)
- Species Properties
 - -Vapor pressure
 - -Organic Matter/Organic Carbon (OM/OC) ratio

This information is needed so the VBS profile can be reconciled with emission factors (PM2.5 and VOC) that may have been measured under different conditions



PM2.5 and VOC pollutants distributed into volatility bins (number of bins for each group)

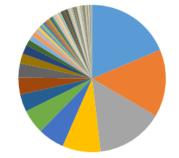
- Particle
 - -LVOC: 1 bins
 - -SVOCs: 3 bins
- Gas
 - -IVOCS: 6 bins {4 alkanes + 2 aromatics}
 - -VOC: speciated (varies by source)



What does a VBS <u>gas</u> profile look like in SPECIATE?

Diesel Volatility Basis Set Profile 103VBS

Species	Fraction
IVOC (C*=10^5)	0.187
IVOC (C*=10^6)	0.148
IVOC (C*=10^4)	0.147
formaldehyde	0.084
ethene	0.058
IVOC (C*=10^3)	0.054
UNK	0.038



IVOC (C*=10^5)

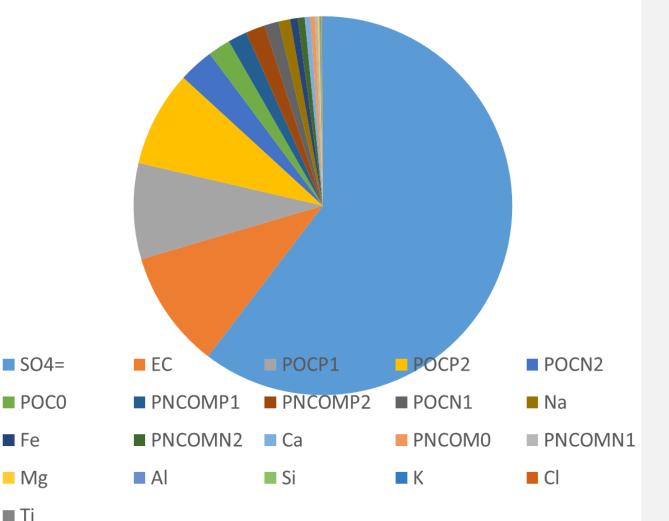
- IVOC (C*=10^6)
- IVOC (C*=10^4)
- formaldehyde
- ethene
- IVOC (C*=10^3)
- UNK
- acetaldehyde
- 2-methyl-1-pentene
- propene
- Methylcyclopentane



What does a VBS <u>particle</u> profile look like in SPECIATE?

Diesel Particle Volatility Basis Set Profile

PM2.5	
component	Fraction
SO4=	59.9
EC	10.0
POCP1	8.1
POCP2	8.1
POCN2	3.0
POCO	1.9





Where do we go from here?

Particulate organic carbon (POC) and particulate non carbon organic matter (PNCOM) need to be resolved into a more detailed set of species (based on volatility) that capture the physical and chemical properties so they can be modeled more accurately for all combustion sources

Organic Gases need to be resolved with more detail in the intermediate volatility (IVOC) range as well but we already have a master list of compounds which include IVOCS that we use in Speciation tool (Bill Carter's work)



Where do we go from here?

- Compounds in the IVOC and VOC range should be in the VOC profiles
- Remaining compounds in SVOC and LVOC, etc should be in the PM2.5 profiles
- Both the PM2.5 profiles and the VOC profiles may be paired if the source has both particles and gases
- Over time, more explicit species (currently lumped) may be introduced in both PM2.5 and VOC profiles based on newer measurement techniques and improved understanding of the source profile.



Questions?